

Jul. 2012, issue 002

SPECIFICATIONS




McCloskey J40









Jul. 2012, issue 002

DESCRIPTION

Heavy duty track mounted Crusher with following features:

- 1016 (40") x 610 (24") single toggle jaw.
- 225Hp C6.6 Cat engine.
- Track or Track c\w Wheel bogie.
- Integrated hydraulic folding hopper.
- Integrated hydraulic folding stockpiling conveyors.
- I-beam plate fabricated chassis construction.
- Large gap between crusher discharge and main conveyor feedboot
- Open chassis design for ease of maintenance
- Fast setup time

DIMENSIONS AND WEIGHTS

Length - working 13.69m (44' – 11") Length – transport 13.78m (45' – 2.6")

Width - transport 2.5m (8' - 2.5") Height – transport 3.2m (10' - 6")

Weight 31,000 Kgs (68,343 lbs) with side conveyor, no magnet conveyor.

CAPACITIES

Diesel tank capacity 465 L (123 US gal) Hydraulic tank capacity 1200 L (264 US Gals)

CRUSHING CHAMBER

Feed opening 1016 (40") x 610 (24")

Crusher speed 300 rpm

Crusher Drive Hydraulic – Banded V-Belts
Min. opening 51mm (2") *Note Applications

Max. opening 152mm (6") Jaw weight 10,000Kgs

Closed side setting adjustment Direct hydraulic ram adjust system Motor Kawasaki axial piston 280cc/rev

Flow rate 340 Lpm (89.8 US gpm)

Level sensor Ultrasonic Load sensor Hydraulic

GRIZZLY FEEDER

Feeder width 950mm (37.4")
Feeder length 3700mm (12' - 1.6")
Drive Hydraulic direct drive

Grizzly section opening Tapered 40-61mm (1.5" – 2.5")

Grizzly section length 1550mm (61")

Motor David Brown MCC 1911 51.8cc/rev

Flow rate 68.4 Lpm (18.1 US gpm)

Adjustable speed

Yes – via mechanical Flow Control

Variable speed


Yes – via electrical proportional

Maximum speed 977rpm

DISTRIBUTOR FOR AFRICA







Jul. 2012, issue 002

HOPPER

SIDE CONVEYOR

 Stockpile height
 2100mm (6' – 10.5")

 Belt width
 650mm (26")

 Belt spec
 EP 400/3 3+1.5

 Drive drum dia.
 220mm (8.6")

Tail drum dia. 220mm (8.6") - spoked

Motor OMT400

Flow rate 43.7 Lpm (11.5 US gpm)

Adjustable speed YES
Maximum speed 109 rpm

MAIN CONVEYOR

Stockpile height 3054mm (10')
Belt width 900mm (36")
Belt spec Plain 500/3 8+2
Drive drum dia. 285mm (11.2")

Tail drum dia. 270mm (10.6") - spoked

Motor OMV630

Flow rate 87.4 Lpm (23.1 US gpm)

Maximum speed 138.7 rpm
Angle adjustable OPTION
Quick release YES

POWERUNIT AND HYDRAULICS

Engine CAT C6.6

Engine power 166 kW (225 HP)

Engine speed 1900 rpm

Flywheel Pump 1 Kawasaki K3V140DT (set at 83cc/rev)


LH PTO Pump 2 David Brown 5036 5023
Front PTO Pump 3 David Brown 5046 2SPA11
Total system flow 560.4 Lpm (148 US Gpm)
Hydraulic tank capacity 1200 L (317 US Gals)

Hydraulic tank ratio 2.14 : 1 Hydraulic Oil cooler YES









Jul. 2012, issue 002

ELECTRICS

Emergency stops 4 off, 2 feeder, 2 powerunit

Chassis cabling Armored cable
Start Siren YES - 10 sec delay

Control panel JMG

Engine shutdowns:

Low oil pressure
High water temp

Air filter blockage (selectable)

Fuel contamination Low hydraulic tank level

High hydraulic oil temperature OPTION - Hetronic system

Radio control tracks OPTION - Hetronic system
Pendant track control YES - plugged in control cabinet

TRACKS

 Width
 400mm (15.7")

 Length
 2920mm (9' - 7") crs

 Height
 736mm (29")

 Gearbox
 Bonfiglioli 709

Ratio 122:1

Motor Rexroth 63

Speed max

1.8 Kph (1.1 Mph)

Flow rate

100 Lpm (26.4 US gpm)

Attachment to chassis

Bolt On for quick change

OPTIONS

Roll-in bogie system

Main conveyor variable speed control

Interlock system Hopper Extensions Overband magnet

Water Pump and dust suppression system

Quarry or recycling jaw dies

Crusher Deflector Plate – (Belt Protection) STANDARD

Work lights Belt Scale

SAFETY FEATURES


External belt alignment points
External grease points
Engine safety shutdown systems
Full safety guarding for nip points

DISTRIBUTOR FOR AFRICA

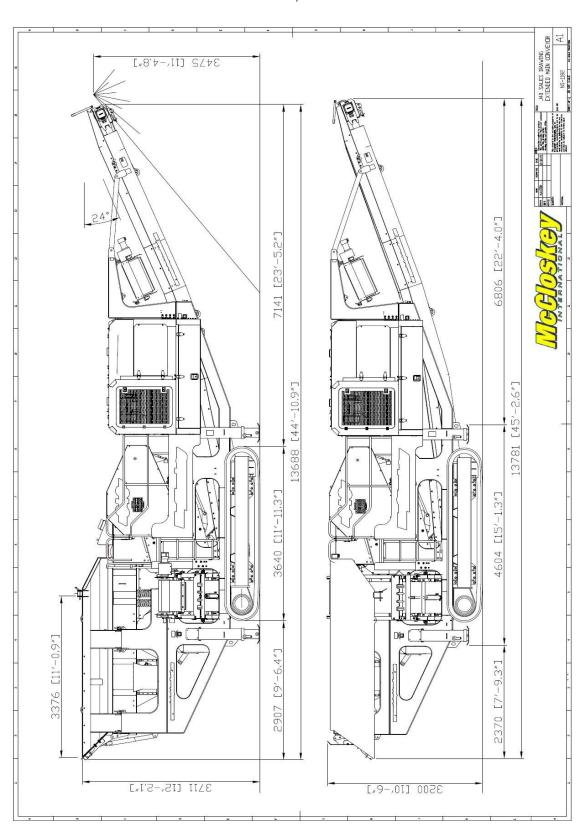








Jul. 2012, issue 002



DISTRIBUTOR FOR AFRICA

